

#### Is Your Agency Ready?

How the 2025 PPH Changes Could Impact Up to 15% of Your Total Home Health Revenue

Michael Connelly - CEO Insight Healthcare 😰 HOME HEALTH 🏷 HOSPICE





ACHCU IS A BRAND OF ACCREDITATION COMMISSION for HEALTH CARE

### **Current Home Health Climate**

\. ₹F	
----------	--

Projected HH Reimbursements anticipated to decrease by 5-7%



Holding organizations accountable for hospitalizations even while not on HH service

$\frown$

More acute patients being discharged on HH with no additional reimbursement



Agency annual spend on patient satisfaction is between \$75 - \$145/patient

ĺ	(	
	거모	

Medicare to introduce value-based care to affect every part of healthcare.




Overall staffing costs have increased on average 23% over the last 3 years





## What is a Potentially Preventable Hospitalization (PPH) and how is it measured?





- Unplanned hospital admissions or observation stays that could have been avoided
- Focused on chronic condition management, infection prevention, injury prevention



CMS tracks PPHs to hold agencies accountable for quality



High PPH rates directly lower Medicare reimbursement



Specific to first 60 days on home health and first 30 days after discharge

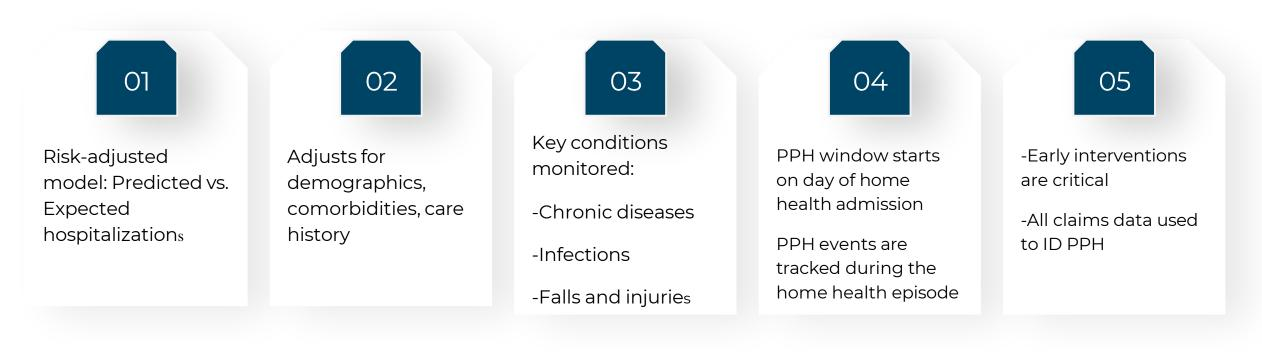


Adjustment in revenue applies to all patients not just those rehospitalized





## How is PPH measured and what do I need to pay attention to?







# Show me the money - PPH impact to your agency's revenue



Home health Value-Based Purchasing ties 2025 payments to PPH performance



Potential for up to 15% increase or decrease in Medicare revenue




Agencies "better than national average" financially rewarded Agencies "worse than national average" financially penalized



Implementing organically within your agency can be costly and a distraction. Recommend partnering with a service provider that has the data, technology and the technical expertise and that will cover 100% of the cost.

No cost and minimal work to your agency.







## Don't just survive but thrive financially with PPH



Invest in data backed chronic disease management programs.

Track your organization' rehospitalization rates and know your score.



Identify a capable, experienced partner that will cover 100% of the cost for the concierge care management. No cost **and minimal work to** your agency. 03

Implement Al solutions to help predict trends for patients who are eligible for hospitalization.

Implement real-time monitoring and discharge risk alerts. 04

Focus on rapid intervention to significantly prevent hospitalizations.



Train staff to detect early signs of care as patient decompensation.

Tight and consistent communication with physicians and families.





	А	В	С	D	E	F	G	н	1
1	Patient Name <del>=</del>	dmission Dat \Xi	MRN =	Diagnosis 👳	Risk Factors \Xi	PCP =	Other MD 👳	Eval for Hospice =	toplight Colo \Xi
2	Angela Vazquez	2023-03-16	6181098	Hypertension, Diabetes	Non-compliant with readings, Dialysis and Wound not healing	Dr Emily Green	Dr Olivia Davis	No	Green
3	Rebecca Collins	2021-01-20	3847802	COPD, Cancer	Dialysis and Wound not healing	Dr Emily Green	Dr Olivia Davis	Yes	Green
4	Adrienne Griffin	2025-03-13	3801239	Diabetes	Non-compliant with readings	Dr Emily Green	Dr Olivia Davis	Yes	Green 🔹
5	Bradley Conrad	2021-05-03	8379059	CHF, Diabetes, Cancer	Out of range readings	Dr Emily Green	Dr Michael Jordan	Yes	Green
6	Sierra Wiggins	2021-09-11	3824599	Renal Failure, Diabetes, C	Non-compliant with readings, Dialysis and Wound not healing, Out of range readings	Dr Emily Green	Dr Sarah Lee	Yes	Green 🔻
7	Ms. Linda Garret	2023-11-21	9083049	Diabetes	Non-compliant with readings	Dr Emily Green	Dr Lawrence Smith	Yes	Green 🔻
8	Joshua Gibson	2022-12-21	1368274	Cancer	Frequent falls, Dialysis and Wound not healing, Out of range readings	Dr Emily Green	Dr Lawrence Smith	Yes	Green 🔻
9	Nathan Singleto	2021-07-05	2627134	CHF, Diabetes, Cancer	Recent admission to home health, Frequent falls, Non-compliant with readings	Dr Emily Green	Dr Michael Jordan	No	Green 🔻
10	Alicia Garcia	2023-08-29	5410394	Diabetes, COPD	Recent admission to home health, Non-compliant with readings	Dr Emily Green	Dr Michael Jordan	Yes	Red
11	Debbie Smith	2020-04-11	5879038	Diabetes, Renal Failure	Dialysis and Wound not healing, Frequent falls	Dr Emily Green	Dr Michael Jordan	Yes	Red
12	Carrie Mccoy	2025-01-13	4117388	CHF, COPD	Out of range readings, No family members at home	Dr Emily Green	Dr Olivia Davis	Yes	Red 🔹
13	Isaac Olsen	2022-07-21	7828373	COPD, CHF, Diabetes	Dialysis and Wound not healing	Dr Emily Green	Dr Robert Brown	Yes	Red
14	Carmen Holmes	2020-12-31	7925556	Cancer, CHF	Dialysis and Wound not healing, Recent admission to home health, Frequent falls	Dr Emily Green	Dr Olivia Davis	No	Red
15	Brian Gutierrez	2023-05-26	3145791	Cancer, Diabetes	Dialysis and Wound not healing	Dr Emily Green	Dr Sarah Lee	No	Red
16	Andrea Walsh	2024-05-12	2588443	Cancer	Out of range readings	Dr Emily Green	Dr Michael Jordan	No	Red
17	Jonathan Moore	2023-12-09	6268518	Diabetes, CHF, Hypertens	No family members at home	Dr Emily Green	Dr Lawrence Smith	Yes	Red
18	Andrew Meza	2023-10-25	4877471	COPD	Recent admission to home health	Dr Emily Green	Dr Sarah Lee	No	Yellow 🔻
19	John Nielsen	2022-01-09	1390215	Diabetes, COPD	Recent admission to home health	Dr Emily Green	Dr Robert Brown	No	Yellow 🔻
20	William Summer	2022-01-01	5958195	Diabetes, Hypertension, C	Recent admission to home health, Non-compliant with readings, Frequent falls	Dr Habi Majib	Dr Michael Jordan	No	Green
21	Michael Lee	2025-02-08	6967691	Renal Failure	No family members at home, Dialysis and Wound not healing	Dr Habi Majib	Dr Michael Jordan	No	Green
20				2 20 C			1		





#### Sarah Jane



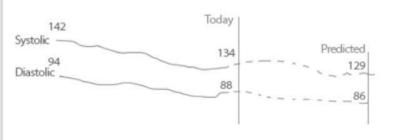
High Risk Factors Out of range readings for more than 4 out of the last 10 days Newly admitted patient Organ Transplant recipient Dialysis Wound not healing Within 30 days of Home Health discharge Non compliant with antibiotic medication



Jan 24

Jan 24 June 24 0 HHCAHPS





Sarah has had a kidney transpant Sarah has lost 6 pounds in the last 30 days Sarah reports being lethargic and not wanting to get out of bed Sarah has a stage 2 wound that is not healing Sarah does not have routine support / interaction from family PCP interventions have not improved sarahs condition Model shows patient appropriate for Hospice evaluation

Sarah has initiated contact on her own via SMS (twice) and Phone (3 times)

-Would you recommend to a friend (Sarah's response definately yes)

Sarah's 30 day HHCAHPS responses (32 out of 34 perfect results)

- Rate Home Health 1 - 10 (Sarah response 10 out of 10)

Sarah has routine contact with careteam

ACHCU is a brand of ACHC.





### Thank you

Michael Connelly









